


ZINSER 2315 / 2325 / 2425 / 2426

Flexible gantry machines for plasma and oxy-fuel cutting



ZINSER 2315 / 2325 / 2425 / 2426

Reliable quality with long-living components for high demands

2315 / 2325: 2425 / 2426:









2425: 2426:








The highly dynamic ZINSER cutting systems with perfectly matched drives have been fulfilling customers' requirements from various industries all over the world for years.

The extraordinarily robust design with at the same time low weight, the high stiffness as well as precise linear guides on the gantry bridge guarantee an excellent quality throughout the whole, long lifetime of the machines.

High-class and powerful, digitally controlled ACdrives with precision planetary gears give the ZINSER machines excellent running characteristics, even at higher speeds and fast changes in direction.

The ZINSER 2315/2325 resp. 2425/2426 stand out by their unmatched cutting quality and dynamic. With a high number of tools and additional components, the machines can be optimally tailored to customers' needs.





Machine characteristics



Portal

- High precision bridge, ground according to the most modern standards
- Linear guides for the torch / tool carriers
- · I-version has two linear guides

Track / Y-drive

- ZINSER 2325 / 2425 / 2426: Two AC-servo drives 3 x 400 V
- ZINSER 2315: One AC-servo drive 3 x 400 V
- Smooth running, high angular accuracy due to the use of high-precision planetary gears
- · Hardened drive pinions

Drive carriage / X-drive

- AC-servo drive via rack and pinion 3 x 400 V
- High-precision planetary gears
- Slave torch carriages coupled via CrNi steel rope

Further options

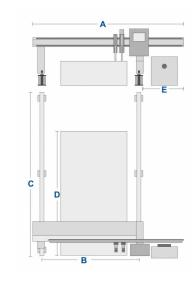
- Up to 4 oxy-fuel torches possible
- Plasma bevel unit for flat plates and pipe cutting (ZINSER 2425-I)
- Marking units
- CNC-controlled exhaustion tables, cartridge filter units with pneumatic dedusting
- Software for external programming, nesting plans, remnant management etc.
- Network connection
- · Adaption to specific functions possible at any time
- Cantilever for the cutting of pipes and/or beams

Technical data

Technical data:	ZINSER 2315	ZINSER 2325
Track width (B):	2,100 / 2,600 / 3,100 mm	2,100 / 2,600 / 3,100 / 3,600 / 3,850 / 4,100 mm
Machine width (A):	Track width (B) + 715 mm	
Working width with 1-3 torches:	Track width (B) - 600 mm	
Machine length (C):	Working length (D) + 2,000 mm	
Max. number of torch carriers:	4	
Cutting thickness (with standard torch):	up to 200 mm	
Drives:	AC-servo drives / planetary gears	
Input voltage:	3 x 400 V / 50 Hz	

	-
C	
В	

Technical data:	ZINSER 2425	ZINSER 2426
Track width (B):	2,100 / 2,600 / 3,100 / 3,600 / 3,850 / 4,100 mm	
Machine width (A):	Track width (B) + 850 mm	Track width (B) + 2,200 mm
Working width with 1-3 torches:	Track width (B) - 600 mm	
Machine length (C):	Working length (D) + 2,000 mm	
Max. number of torch carriers:	4	
Cutting thickness (with standard torch):	up to 200 mm	
Drives:	AC-servo drives / planetary gears	
Input voltage:	3 x 400 V / 50 Hz	
Cantilever (E):	1,500 mm	



Rotation drive for pipe cutting			
Rotation axis with digitally controlled AC-servo drive			
Pipe diameter:	50 - 500 mm *		
Max. pipe weight:	1,000 kg		
Input voltage:	3 x 400 V / 50 Hz		
	* - + +		


^{*} other diameters upon request

ZINSER 2315 / 2325 / 2425 / 2426 ZINSER 2315 / 2325 / 2425 / 2426

Upgrade components

Oxy-fuel:

- · Digital piercing unit with database for plate thicknesses up to 150 mm
- Electrical ignition unit
- · Automatic torch height control
- Single torch addressing
- · Automatic torch positioning for multitorch operation



Plasma:

- · CNC-controlled data communication to plasma power source with automatic gas console, so cutting data are sent directly from the CNC controller to the system (database) with automatic setting
- · Arc voltage height control with data connection and automatic communication
- Beveling devices (ZINSER 2425-I)
- True Bevel[™] from Hypertherm with corresponding software (ZINSER 2425-I)
- True Hole® from Hypertherm
- PerfectBevel from Kjellberg (ZINSER 2425-I)
- · Contour Cut from Kjellberg with corresponding software



Pipe and beam cutting (only **ZINSER 2426**):

- Cantilever up to 2,000 mm
- Rotating axis for pipes up to 500 mm Ø (other Ø upon request)
- · Application range: Apertures, notches, end machining



Further options:



Punching unit




Drilling unit



Powder marking




Plasma marking



Needle marking



Inkjet



Laser for set up of program starting Triple torch unit point, optional with camera system





LK2000 camera system

CUTTING WELDING

SINCE 1898



ZINSER GmbH

Daimlerstr. 4 73095 Albershausen Germany

Phone +49 7161 5050-0 Fax +49 7161 5050-100 info@zinser.de

zinser.de

