HEAVY WEIGHTS IN THE INDUSTRY





Model VP.25 Positioner (Capacity 25,000 kgs)

Get in touch today to discuss your production needs and let BODE meet your needs in full.



F. Bode & Sons Limited

Unit No.1, Stubbins Lane Claughton-on-Brock GB-Preston, Lancs PR3 0QH

Tel.: +44 (0) 1995 643 210 Fax: +44 (0) 1995 643 211 E-mail - sales@bode.co.uk

Visit our web site - www.bode.co.uk



THE BEST SOLUTIONS FOR BETTER FABRICATION

speed potentiometer

With decades of engineering expertise and design skills, today's Bode positioners are second-to-none, handling workpieces from just a couple of hundred kilograms to several hundred tonnes. Size has never been a problem with Bode!

Free-standing, robust all steel fabrication, variable speed table rotation, round or square "T slotted" tables with extension arms on some models, table tilt, steel gears, enclosed electric motors including electro-magnetic brakes, efficient built-in earthing, pendant remote push button controls on many models, and a range of optional



Model 1/VP.20 (Capacity 20,000 kgs)

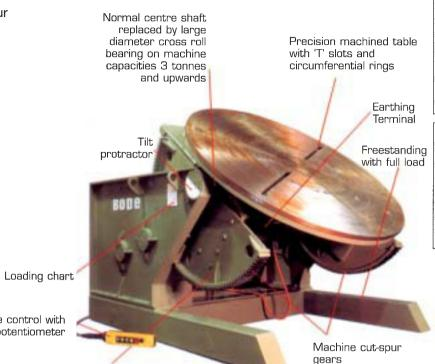
extras, all make Bode Positioners exceptionally valuable pieces of equipment on any production floor. Equally, they represent great value for money.

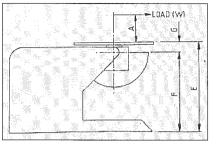
Contact us today for more information, or to discuss your special positioner needs.

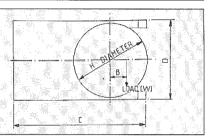


Model 2/VP.10 Special (Capacity 10,000 kgs) Special Positioner with manual elevating cradle

SPECIFICATION CHART








Rotation torque (R) is a calculation of Load (W) x Eccentricity (B)

Rotation Torque (R) = W x B = kg metres.

To calculate the tilt torque (T) it is important to use the full distance to the table pivot point by adding the Centre of Gravity (A) and table pivot distance (G). Tilt Torque (T) = W x (A + G) = kg metres

Example: What weight can a 1/VP2 Positioner safely support with a centre of gravity of the load 200mm from the table face? Tilt Torque (T)

200mm + Distance (G) $=\frac{600}{200 + 150} = 1.714 \text{ tonnes}$



	OUTLINE STATISTICAL INFORMATION																			
	Diagram X-Ref	5.VH	10.VH	10.VP	20.VH	20.VP	1.VP/2	2.VP/2	1.VP/3*	2.VP/3	1.VP/5	1.VP/8	1.VP/10	2.VP/10	1.VP/15	2.VP/15	1.VP/20	2.VP/20	VP.25	VP.
Rated load of Capacity Kgs	W	250	500	500	1000	1000	2000	2000	3000	3000	5000	8000	10000	10000	15000	15000	20000	20000	25000	350
Rated Centre of Gravity mm	Α	150	150	150	150	150	150	300	150	300	300	300	400	750	500	750	500	750	1000	101
Rated Eccentricity mm	В	150	150	150	150	150	150	230	150	150	150	150	150	225	150	250	150	200	100	150
Rated Load Table Horizontal Kgs	-	380	750	750	1500	1500	3000	3000	4500	4500	7500	12000	15000	15000	21000	21000	28000	28000	35000	500
Rated Tilt Torque Kg M	T	62.5	150	150	300	300	600	900	900	1350	2400	4080	6800	10500	12000	15750	16000	21000	33750	495
Rated Rotation Torque Kg M	R	37.5	75	75	150	150	300	460	450	450	750	1200	1500	2250	2250	3750	3000	4000	2500	525
Distance from Table to Pivot mm	G	100	150	150	150	150	150	150	150	150	180	210	280	300	300	300	300	300	350	400
Rotation Speed (Thyristor) rpm	-	0.07	0.07	0.07	0.07	0.07	0.05	0.05	0.05	0.05	0.05	0.05	0.033	0.033	0.033	0.033	0.033	0.033	0.0125	0.0
(Thyristor) rpm	-	1.40	1.40	1.40	1.40	1.40	1.00	1.00	1.00	1.00	1.00	1.00	0.66	0.66	0.66	0.66	0.66	0.66	0.25	0.6
Tilt Speed (secs per 135°)	-	Hand	Hand	30	Hand	30	45	45	45	40	60	64	110	110	110	110	150	150	220	450
Table Diameter mm	Н	610	920	920	920	920	1070	1070	1220	1220	1525	1525	1830	1830	2200	2200	2400	2400	2940	294
Table Slots-Bolt Size		M16	M16	M16	M16	M16	M20	M20	M20	M20	M20	M24	M24	M24	M36	M36	M36	M36	M42	M48
Rotation Motor KW	-	0.18	0.18	0.18	0.37	0.37	1.1	1.1	1.1	1.1	1.5	3.0	2.2	3.0	3.0	4.0	4.0	5.5	3.0	7.5
Tilt Motor KW	-	Hand	Hand	0.37	Hand	0.75	0.75	0.75	1.1	2.2	2.2	3.0	4.0	5.5	5.5	5.5	5.5	7.5	7.5	7.5
Earthing Amperes		300	300	300	300	300	300	300	300	300	300	600	600	600	600	600	600	600	600	180
Overall Length mm	C	1150	1350	1350	1350	1350	1610	1610	1700	1700	2200	2250	2650	3100	3200	3200	3300	3300	3800	380
Overall Width mm	D	680	920	920	920	920	1250	1250	1350	1350	1600	1600	2100	2150	2200	2200	2400	2400	2940	294
Overall Height to Table Level mm	E	900	1000	1000	1000	1000	1012	1012	1230	1230	1200	1360	1800	1800	1800	1800	1800	1800	2400	243
Overall Height to Trunnions mm	F	800	850	850	850	850	862	862	1080	1080	1020	1150	1520	1500	1500	1500	1550	1500	2050	203
Machine Weight (nett) Kgs	-	250	490	510	550	560	1220	1250	1380	1400	2200	2550	6500	6700	10000	10250	12200	12500	17600	230

135° motorised tilt

Model 5.SPP Positioner (Capacity 250 kgs)

^{*} Table supported on crossroll bearing for model 1.VP/3 onwards